SHIBUYA

English

PLAy! DIVERSITY SHIBUYA

Shibuya City Tourism Association





Shibuya City Tourism Official Mascot

· · · · · English OK / English Men

PLAy!

DIVERSITY

SHIBUYA

Shibuya City Tourism Association

















A UPLIGHT COFFEE

ibuya station east exit underground plaza B2F,2-23-16,Shibuya

B BUY ME STAND

8:00 ~ 17:00

C Cosmo Planetarium SHIBUYA

12:00~20:00 Tuesday~Friday 10:00~20:00 Saturday · Sunday · holiday 23-21 12F,Sakuragaoka

D SHIBUYA HACHI COMPASS

SHIBUYA CITY TOURISM ASSOCIATION RECOMMEND

8:00~23:00

E Tokyo Anime Centerin DNP PLAZA SHIBUYA

11:00 ~ 20:00 (Final entry 19:30)

SHIBUYA MODI 2F,1-21-3,Jinnaı

SHIBUYA SKY

10:00~22:30 (Final entry 21:20)

€ ENGLISH OK

G CYBERSPACE SHIBUYA

10:00~21:00

H THE SHIBUYA SOUVENIR STORE

11:00~21:00 Closed: Irregular

MIYASHITA PARK South 2 F S317,6-20-10, Jingumae

You'll definitely want to check this out 3!

Hachiko / 忠犬ハチ公銅像



HACHI's History

Hachi was born in 1923 in Odate, Akita and when he was two months old, he was adopted by Hidesaburo Ueno, a professor in agriculture at Tokyo Imperial University who lived on the edge of the then Omukai area of Shibuya (near present-day Bunkumura). Hachi was well loved by Professor Ueno and grew into a fine Akita dog. He would see the professor off each day at the Shibuya station ticket gate, and this routine continued for a year and three months. However, during a meeting on May 21, 1925, Professor Ueno suddenly collapsed and passed away. Hachi didn't understand what had happened and continued to wait for the professor in front of the ticket gate at Shibuya station each day. The station staff, passengers, and people around the station were all moved by Hachi's devotion to wait in rain or shine. When the Tokyo Asahi Shimbun published an article about Hachi on October

4, 1932 entitled "A beloved old dog," news of Hachi spread throughout Japan and became known as "faithful Hachiko," with money and food sent to Shibuya station for him from around the country. Local volunteers from Shibuya commented on how Hachiko was the pride of Shibuya and decided to make a bronze On April 21, 1934, the first "faithful dog Hachiko" statue was built by Teru Ando, and Hachiko for more details

himself joined the unveiling ceremony. On March 8, 1935, Hachiko passed away from an illness at the age of 11. His body was preserved via stuffing and stored at the National Museum of Nature and Science while his gravestone was set up at Aoyama Cemetery beside Professor Ueno's grave. Hachiko's bronze statue was dismantled to use the metal during the war, but on August 15, 1948, the second bronze statue of Hachiko was built by Takeshi Ando, the son of Teru Ando, who had built the first statue. To this day, a "faithful Hachiko memorial service" is held each year on April 8 at Shibuya station's Hachiko Square.

SCRAMBLE



In 1973, the Shibuya Scramble Crossing was created as a symbol of Japan's urban landscape. Its official name is the "Shibuya Ekimae Kosaten." Known as the world's most famous and most crowded crosswalk, the crossing sees up to 500,000 people a day and up to 3,000 people cross during a single green light (which lasts for 50 seconds). This popular tourist spot fascinates visitors from abroad since so many people can walk across at the same time without bumping into each other.

MIYASHITA PARK



/ ミヤシタパーク



SHIBUYA SOUVENIR









▲ coneri shibuya (Pies with Dip)







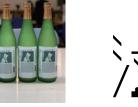




"MIYASHITA PARK" was renovated in July 2020. A park (Miyashita Park), shopping center (RAYARD MIYASHITA PARK), and hotel (sequence MIYASHITA PARK) were combined to create a 330-meter-long multipurpose low-rise facility. The park continues to offer bouldering and a skateboard area as part of the new multipurpose facility. The shopping area is helping create a new cultural spot in Shibuya, with luxury-brand shops, record shops, a shared office, and a "yokocho" bar area.

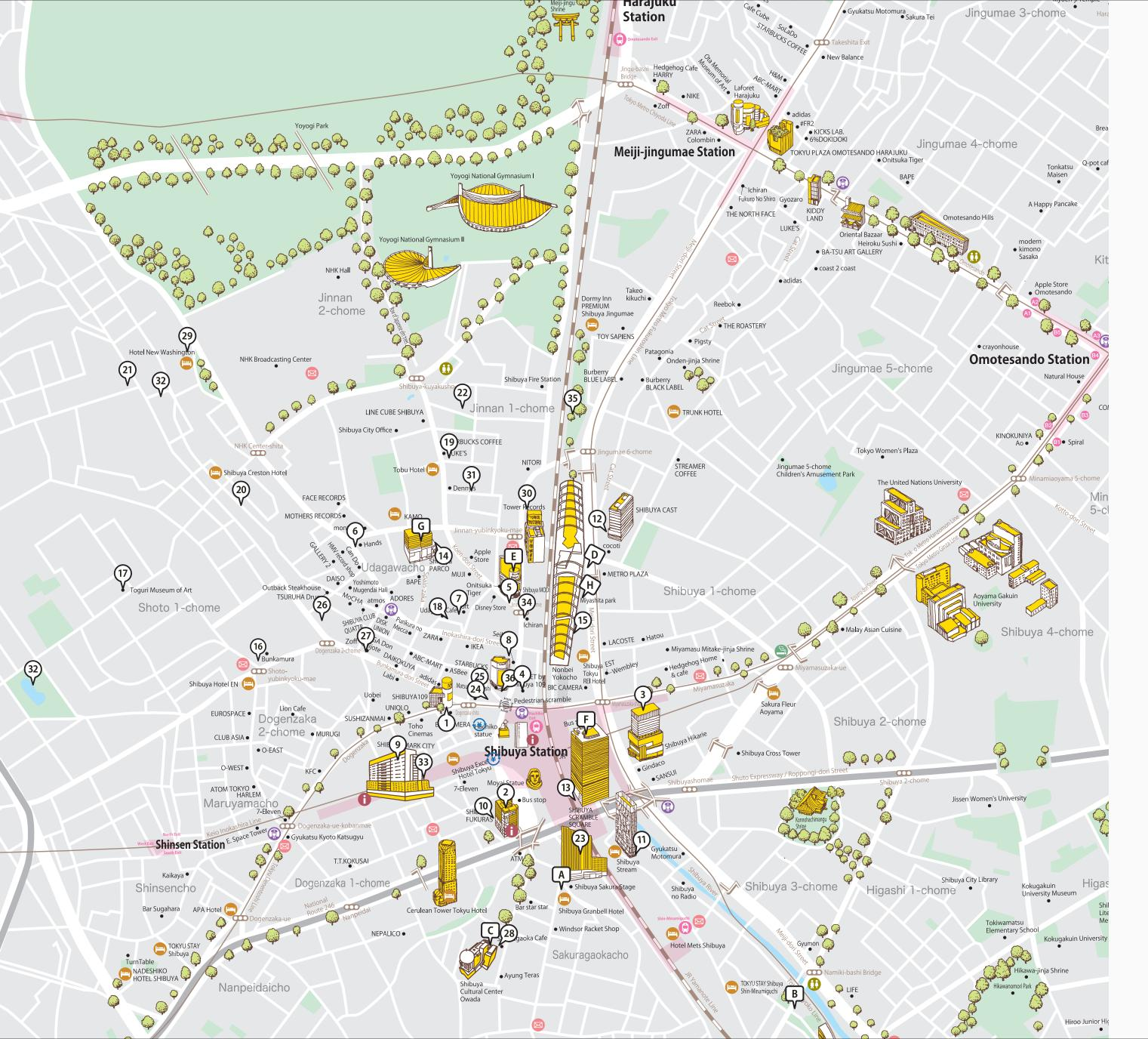
▲ SHIBUYA ♥ HACHI











1 SHIBUYA109

10:00~21:00 ※ Varies by store

(2) shibuya-san tourist information & art center

10:00~20:00

(3) SHIBUYA HIKARIE

11:00~21:00 (ShinQs) 11:00~23:00 (Cafe & Restaurant)

(4) MAGNET by SHIBUYA109

10:00~21:00

5 SHIBUYA MODI

11:00~20:30 ※ Varies by store ☎ 03-4336-0101

(6) HANDS Shibuya

10:00~21:00 25 03-5489-5111

7 SHIBUYA LOFT

11:00~21:00 12:03-3462-3807

(8) SEIBU Shibuya

10:00~20:00 ☎ 03-3462-0111

(9) SHIBUYA MARK CITY

10:00~23:00 ※ Varies by store ☎ 03-3780-6503

(10) SHIBUYA FUKURAS

11:00~23:00 (TOKYU PLAZA SHIBUYA)

** Varies by store
\$\tau 03-3464-8109

(11) SHIBUYA STREAM

7:00~23:30 % Varies by store

12) SHIBUYA CAST

7:00~0:00 ※ Varies by store
☎ 03-5778-9178

(13) SHIBUYA SCRAMBLE SQUARE

10:00~21:00 (Shop)
11:00~23:00 (Restaurant)
☎ 03-4221-4280

(14) Shibuya PARCO

11:00~21:00 (Shop)
11:00~23:00 (Restaurant)

\$\text{303-3464-5111}

(15) MIYASHITA PARK

11:00~21:00 (Shop) 11:00~23:00 (Restaurant) ※ Varies by store ☎ 03-6712-5630

(16) Bunkamura

(17) Toguri Museum of Art

10:00~12:00/13:30~16:30

(18) Udagawa Cafe

11:00~5:00

19 LUKE'S

11:00~20:00

20) Zuicho

Weekdays 11:30~18:00 Saturday 11:30~20:00 Sunday • holidays Closed

(21) Uoriki

11:00~14:30 / 17:30~20:30 Sunday • holidays Closed

22 Roasted COFFEE LABORATORY

Weekdays 11:30~19:00(L.O 18:30) Saturday • Sunday • holidays 11:00~19:00(L.O 18:30) \$\tilde{C}\$ 03-5428-3658

23) Shibuya Sakura Stage

Varies by store

24 Shibuya Nishimura Fruits

Monday~Saturday 10:30 ~ 21:00 Sunday • holidays 10:00 ~ 21:00 ☎ 03-3476-2002

25) VILLAGE VANGUARD Shibuya

11:00~21:00 23:03-6416-5641

26 VIRON

8:00~21:00

(27) MEGA Don Quijote

Open 24 hours

☎ 0570-076-311

28 SHIBUYA CULTURAL CENTER OWADA

9:00~22:00 Year-end &New year holidays Closed \$2:03-3464-3381

29 SHIBUYA CHEESE STAND

Weekdays 12:00~22:00(L.O.21:00) Saturday • Sunday • holidays 11:00~22:00(L.O.21:00) ☎ 03-6407-9806

30 Guzman y Gomez

11:00~22:00 \$3 03-3461-3800

31) JINNAN CAFE

11:30~23:00

(32) Nabeshima Shoto Park

Open 24 hours

33 Chun Shui Tang

Monday~Thursday • Sunday 9:00~22:30 Saturday • Friday 9:00~23:00 ☎ 03-6416-3050

34 Ichiran

10:00 ~ 6:00

☎ 03-3463-3667

35) Jingudori Park

Open 24 hours

36 SHIBUYA TSUTAYA

10:00~23:00 \$\text{23}\$ 03-5459-2000

ICONS




··· JR station exit


··· Public Toillet


··· Police Station

police box (koban)









SMOKING SPACE



Please contact each facility directly regarding their business hours.